



# The leader in periodontal scaling introduces two new breakthrough technologies





Hu-Friedy – the world leader in scalers and curettes – introduces Symmetry Piezoelectric Tips and Swivel Direct Flow Magnetostrictive Inserts.

**Symmetry Piezo Ultrasonic Scaling Tips** – The first Piezo tips that deliver superior scaling efficiency at all recommended power settings, with unmatched durability.

Swivel Direct Flow Inserts - The ultimate ultrasonic insert. Revolutionary SWIVEL technology is now offered with a "through-tip" water delivery that focuses the water flow directly to the tip.

Regarding the efficacy of removing calculus, a review of collective studies reveals...

"The best results are probably obtained by combining sonic/ultrasonic instrumentation with manual scaling."\*

\*Annals of Periodontology. Proceedings of the 2000 World Workshop in Periodontics. Non-Surgical Pocket Therapy: Mechanical. Charles M. Cobb







# New Symmetry Piezo Scaling Tips

Our special blend of stainless steel works in harmony with your generator's sonic energy to optimize vibration for superior scaling efficiency and unmatched durability. S-Series tips are compatible with all Satelec generators. E-Series tips are compatible with all EMS generators.

#### *Generating Perfect Harmony.*



# SCALING-



### S10 Universal

E-SERIES: UES10 S-SERIES: USS10

Standard diameter tip used to remove heavy supragingival deposits.





# P Universal

E-SERIES: UEP

S-SERIES: not available

Standard diameter tip used to remove moderate to heavy deposits located supragingivally and in shallow pockets.







# P10 Universal

E-SERIES: not available S-SERIES: USP10

Standard diameter tip used to remove light deposits and plaque. Tip features smooth edges for safe removal of soft and hard deposits.





# 100 Universal

E-SERIES: UE100 S-SERIES: US100

Probe-sized tip used to remove light deposits in shallow to moderate pockets and for periodontal maintenance.



# **PERIO**



#### Universal Perio

E-SERIES: not available

S-SERIES: USU

Thin tip used to remove light deposits and plaque. Tip features smooth edges for safe removal of soft and hard deposits.





# 100 Universal Modified

E-SERIES: UE100M S-SERIES: not available

Thin tip used to remove light deposits and plaque. Tip features smooth edges for safe removal of soft and hard deposits.







### Left Perio

E-SERIES: not available S-SERIES: US4L

Standard diameter contra-angle tip used to remove calculus on all surfaces of premolars and molars, especially difficult to reach interproximal surfaces.





# Right Perio

E-SERIES: not available S-SERIES: US4R

Standard diameter contra-angle tip used to remove calculus on all surfaces of premolars and molars, especially difficult to reach interproximal surfaces.





# PERIO and DIAMOND-COATED



#### 3 Perio

E-SERIES: UEP3 S-SERIES: USP3

Thin-bladed curette-like tip used to remove heavy deposits and necrotic cementum on anteriors and premolars.





## Left Diamond

E-SERIES: UE2LD S-SERIES: US2LD

Thin, contra-angle diamond-coated finishing instrument used for removal of residual debris and designed to enhance access to deep periodontal pockets and furcations.









# Right Diamond

E-SERIES: UE2RD S-SERIES: US2RD

Thin, contra-angle diamond-coated finishing instrument used for removal of residual debris and designed to enhance access to deep periodontal pockets and furcations.





# Straight Diamond

E-SERIES: UE1D S-SERIES: US1D

Thin, straight diamond-coated finishing instrument used for removal of residual debris and designed to enhance access to deep periodontal pockets primarily in anterior areas.



# **GUARDIAN WRENCH/TIP CARRIER**



Scaling Wrench/Tip Carrier



Perio Wrench/Tip Carrier

# GUARDIAN

Scaling and Perio Wrench/Tip Carrier\*

Symmetry Piezo Tips come with the Guardian Tip Carrier — an innovative torque-limiting wrench/tip carrier designed for remarkably safe and easy connection to the handpiece.

#### **USAGE:**

Tips contained in a BLUE wrench should be used on low to medium power (in Scaling mode if applicable).

Tips contained in a GREEN wrench should be used on low power only (in Perio mode if applicable).

Refer to Power Setting Cross Reference on page 24 for equipment specific power settings.

PATENT PENDING

For Replacement Guardian, ask for PART CODE: **USRTW** 

\*Color of the Guardian indicates equipment application mode (if applicable). Refer to your equipment for Scaling and Perio application mode.



# The exclusive power range indicator alerts the clinician to required power setting for optimal tip performance.

**SAFE:** Tip is recessed in the Guardian Tip Carrier to minimize the risk of injury when

attaching the tip to the handpiece.

**EASY:** Simply twist the Guardian Tip Carrier clockwise until you hear the "click" sound to

ensure the tip is securely attached to the handpiece.

**CONVENIENT:** Protect your tip during cleaning and sterilization in the Guardian Tip Carrier.



# Hu-Friedy MAGNETOSTRICTIVE ULTRASONIC INSERTS

# Hu-Friedy Magnetostrictive Scaling Inserts

#### **Efficient at Lower Power Ranges**

Allows you to turn down the power to increase patient comfort and still achieve efficient, thorough scaling.

#### **Color-Coded Handles**

Colorful resin handles help instantly identify tip design and increase tactile sensitivity.

#### **Water Delivery Options**

Choose from 4 water delivery options for your preferred combination of spray and lavage.

Hu-Friedy magnetostrictive inserts are compatible with all Cavitron® and Cavitron-compatible generators.



# **SWIVEL**


#### SWIVEL INSERTS

Hu-Friedy exclusive inserts – revolutionizing the art of power scaling

# WATER DELIVERY: INTERNAL FLOW FROM BASE OF TIP

No need to stop scaling to adjust the insert. SWIVEL inserts reduce the drag from the handpiece cord, increasing overall balance for hassle-free scaling.

A large diameter grip reduces finger pinching, resulting in less hand fatigue\* and enhanced tactile sensitivity.



\*Source: Gerwatowski, L.J., McFall, D.B., Stach, D.: Carpal Tunnel Syndrome; Risk Factors and Preventive Strategies for the Dental Hygienist. Journal of Dental Hygiene, February 1992.







25kHz Part Code

30kHz Part Code



UI25SS100 UI30SS100



UI30SS1000

# SWIVEL DIRECT FLOW-

#### MAGNETOSTRICTIVE

# SWIVEL DIRECT FLOW INSERTS

The Ultimate Ultrasonic Insert

WATER DELIVERY: THROUGH-TIP

SWIVEL Direct Flow inserts have all of the features of the revolutionary SWIVEL inserts plus unsurpassed through-tip water delivery. This design focuses the water flow directly to the tip, reducing excess spray and increasing visibility.

A special blend stainless steel alloy improves reliability for a longer life. These inserts also feature a longer 30kHz grip to improve grasp, access and adaptability in posterior areas. Reach deep into pockets and achieve efficient subgingival scaling with the thin tips of the After Five Straight, Left and Right inserts. These probe-size tips enhance access into









periodontal pockets.

UI25SD100 UI30SD100



UI25SDL UI30SDL



Straight
UI25SDS
UI30SDS



Right
UI25SDR
UI30SDR

(Left, Straight, and Right)

Set of Three
UI25SDSET

UI30SDSET

## STREAMLINE

#### STREAMLINE INSERTS

Efficient at low to medium power settings

WATER DELIVERY: INTERNAL FLOW FROM BASE OF TIP

Routine scaling is more efficient with our Streamline inserts, even at lower power settings. The water is delivered directly from the tip base, eliminating the need for an external water tube. The beveled edges of the #1000 Triple Bend make it ideal for removing tenacious stain and calculus. The #3 Beavertail design is excellent for removal of gross calculus and orthodontic cement.









25kHz Part Code 30kHz Part Code

# **ORIGINAL PROPHY-**

#### **MAGNETOSTRICTIVE**

# ORIGINAL PROPHY INSERTS

The Original Ultrasonic Insert

WATER DELIVERY: EXTERNAL OR EXTERNAL FIXED

Designed for the removal of all types of debris.





25kHz Part Code 30kHz Part Code

# AFTER FIVE PLUS

#### AFTER FIVE PLUS INSERTS

Thinner probe-like tip design

WATER DELIVERY: EXTERNAL OR EXTERNAL FIXED

Reach deep into pockets and achieve efficient subgingival scaling with these thin tips, exclusively from Hu-Friedy. Probe-size tips (same tip design as the After Five inserts) enhance access into periodontal pockets.

also available in metal handle











25kHz Part Code 30kHz Part Code

19

# **FURCATION PLUS**

#### MAGNETOSTRICTIVE

#### FURCATION PLUS INSERTS

0.8mm ball end design adapts to furcations

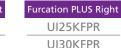
WATER DELIVERY: EXTERNAL OR EXTERNAL FIXED

Ball end offers greater tip surface area for gentle, more thorough debridement in this difficult to reach area. In the PLUS insert, the water tube is fixed within a lightweight resin handle for hassle-free water delivery.

also available in metal handle





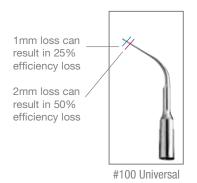


Set of Three
UI25KFPSET
UI30KFPSET

# CARE & MAINTENANCE

Scaling efficiency can significantly diminish with worn insert tips. Inferior performance and poor water delivery can result from worn, damaged, bent, or altered tips. For optimal scaling efficiency, we recommend checking inserts regularly for signs of wear.

#### REPLACEMENT OF WORN INSERTS - ACTUAL SIZE GUIDE



#### REPLACEMENT OF WORN INSERTS - ACTUAL SIZE GUIDE



#10 Universal



Hu-Friedy

MAGNETOSTRICTIVE

ULTRASONIC INSERTS

# **INSTRUCTIONS FOR USE: Piezoelectric**

#### CLEANING & STERILIZATION:

- Clean and sterilize tip inside the Guardian Tip Carrier.
- Do not expose to Phenols, lodophors or dry heat sterilization.\*

#### HU-FRIEDY ITEM CODE CROSS REFERENCE:

HU-FRIEDY	SATELEC	NSK VARIOS	EMS
USS10	S1	G1	
UES10			А
US100	10Z	G6	
UE100			PS
UE100M			PL3
USP10	10P	G4	
UEP			Р
USU	PFU	P20	
USP3	Н3	P10	
UEP3			
US4R	H4R		
US4L	H4L		
US1D	H1		
UE1D			
US2RD	H2R	PD3	
UE2RD			
US2LD	H2L	PD2	
UE2LD			

<sup>\*</sup>Detailed care and maintenance instructions are available upon request or go to www.hu-friedy.de

#### APPLICATION CHART:

	570	\$	90	MO0, 02	ζ,	44	, 0	S. C.	02
Light to moderate supragingival deposits	•	•	•		•				•
Heavy supragingival deposits	•			•					•
Light to moderate deposits in shallow pockets		•	•		•		•		•
Light to moderate deposits in deep periodontal pockets					•		•	•	
Moderate to heavy deposits in deep periodontal pockets						•			
Furcation areas								•	



#### POWER SETTINGS CROSS REFERENCE:

HU-FRIEDY		APPLICA	TION		POWER				
TIP	HU-FRIEDY	SATELEC	NSK	POWER	SATELEC	SATELEC	NSK	EMS	
					P5	SP NEUTRON	VARIOS	MINI-PIEZON	
USS10	SCALING	SCALING	SCALING	MED	7 - 9	8 - 10	Min - 3		
UES10	SCALING			MED				1 - 6	
USP10	SCALING	SCALING	SCALING	MED	7 - 8	8 - 10	Min - 3		
UEP	SCALING			MED				1 - 6	
US100	SCALING	SCALING	SCALING	MED	4 - 6	6 - 8	Min - 1		
UE100	PERIO			LOW				1 - 3	
UE100M	PERIO			LOW				1 - 3	
USU	PERIO		PERIO	LOW	7 - 8	1 - 6	Min - 4		
USP3	PERIO		PERIO	LOW	1 - 3	1 - 4	Min - 4		
UEP3	PERIO			LOW				1 - 3	
US4R	PERIO	PERIO	PERIO	LOW	1 - 3	1 - 4	Min - 4		
US4L	PERIO		PERIO	LOW	1 - 3	1 - 4	Min - 4		
US1D	PERIO		PERIO	LOW	1 - 3	1 - 4	Min - 4		
UE1D	PERIO			LOW				1 - 3	
US2RD	PERIO	PERIO	PERIO	LOW	1 - 3	1 - 4	Min - 4		
UE2RD	PERIO			LOW				1 - 3	
US2LD	PERIO	PERIO	PERIO	LOW	1 - 3	1 - 4	Min - 4		
UE2LD	PERIO			LOW				1 - 3	

Satelec, NSK, and EMS are either trademarks or registered trademarks (Reg. U.S.Pat.&TM.Off.) of Acteon, Inc., Nakanishi Inc., and Electro Medical Systems respectively.

# **INSTRUCTIONS FOR USE: Magnetostrictive**

#### INSTRUCTIONS FOR USE:

To increase the o-ring life of Hu-Friedy ultrasonic inserts and to prevent water flow from the tip after release of the foot control, take the following steps before placing the insert into the handpiece: Hold the handpiece upright over the sink, activate the foot control and flush the water line for 2 minutes. Fill entire handpiece with water. Gently twist the insert into the handpiece until completely seated.

SWIVEL and SWIVEL Direct Flow inserts – To maintain a smooth swivel, activate the foot switch and rotate insert 2-3 times.

All thin inserts (SWIVEL #100, SWIVEL Direct Flow #100, Streamline #100, After Five inserts, Furcation inserts) should be used on LOW TO MEDIUM power settings only.

Detailed care and maintenance instructions are available upon request or go to www.hu-friedy.de

APPLICATIO	N CH	HART		0			,
		1711, # 170 1711, # 170		*3 Bay.	Original C	1 1 1 1 1 1 1 1 1 1 1 1 1 1 1 1 1 1 1	1 1 1 1 1 1 1 1 1 1 1 1 1 1 1 1 1 1 1
Light to moderate deposits	•	•	•		•		
Heavy deposits Orthodontic cement	•		•	•	•		
Light to moderate deposits in periodontal pockets						•	
Moderate to heavy deposits in periodontal pockets					•		
Furcation areas						•	•
Developmental concavities						•	•

#### CROSS REFERENCE GUIDE:

HU-I	FRIEDY ULTRASO	NIC INSERTS	DENTSPLY CAVITRON INSERTS				
T: 0: 1	Lloudle	25kHz	30kHz		25kHz	30kHz	
Tip Style SWIVEL	Handle	Part Code	Part Code	Tip Style	Handle	Handle	
#10 Universal	lavender	UI25SS10	UI30SS10				
#100 Thin	black	UI25SS100	UI30SS100	-			
#1000 Triple Bend	orange	UI25SS1000	UI30SS1000				
SWIVEL Direct Flow			0130331000				
#10 Universal	lavender	UI25SD10	UI30SD10				
#100 Thin	black	UI25SD100	UI30SD100				
After Five Straight	dark blue	UI25SDS	UI30SDS				
After Five Right	red	UI25SDR	UI30SDR				
After Five Left	teal	UI25SDL	UI30SDL	0			
Set of 3*	c. blue red teal	UI25SDSET	UI30SDSET	-			
Streamline				TFI Thru Flow			
#10 Universal	lavender	UI1025K	UI1030K	TFI #10 Straight	grey	black	
#100 Thin	black	UI25K100S	UI30K100S				
#1000 Triple Bend	orange	UI100025K	UI100030K	TFI #1000 Straight Triple	grey	black	
#3 Beavertail	yellow	UI325K	UI330K	Bend TFI #3 Thin Beavertail	grey	black	
Original Prophy Design	gns			Classic "P"			
#10 Universal	metal	UI25KP10	UI30KP10	25K P-10 Classic "P"	metal	metal	
#10 Universal PLUS	green	UI25KP10P	UI30KP10P				
After Five - Periodon	tal Debridement			SLI Slimline			
After Five Straight	metal	UI25KSL10S	UI30KSL10S	SLI #10 Straight/P-12	metal	metal	
After Five Right	metal	UI25KSL10R	UI30KSL10R	SLI #10 Right/EWP-12R	metal	metal	
After Five Left	metal	UI25KSL10L	UI30KSL10L	SLI #10 Left/EWP12L	metal	metal	
Set of 3*	metal	UI25KSLSET	UI30KSLSET	SLI Assorted 3-pack	metal	metal	
After Five PLUS - Per	iodontal Debride	ement					
After Five PLUS Straight	dark blue	UI25KSF10S	UI30KSF10S				
After Five PLUS Right	red	UI25KSF10R	UI30KSF10R	-			
After Five PLUS Left	teal	UI25KSF10L	UI30KSF10L	*Set of 3 includes a straight, rig	iht and left.		
Set of 3*	c. blue red teal	UI25KSFSET	UI30KSFSET	Cavitron is a registered t	rademark (Reg.	U.S.Pat.&TM.Off.)	



#### Satisfaction Guarantee: Ultrasonic Inserts

Hu-Friedy is committed to YOU, our valued customer. If you're not satisfied, we're not satisfied. If for any reason you are unhappy with your Hu-Friedy Ultrasonic Insert within the first month of usage, simply return it for a product exchange-no questions asked. No other company offers such a comprehensive guarantee.



Hu-Friedy Mfg. Co., Inc. Zweigniederlassung Deutschland Rudolf-Diesel-Str. 8 D-69181 Leimen +49 6224-9700 www.hu-friedy.de Hu-Friedy Mfg. Co., Inc. 3232 N. Rockwell St. Chicago, IL 60618 1-773-975-6100 1-800-HU-FRIEDY FAX: 1-877-7-FAX-HFO www.hu-friedy.com

©2006 Hu-Friedy Mfg. Co., Inc. All Rights Reserved. Swivel covered by U.S. patent #6,716,028 and #6,811,399. HF-472/09-06 R2